

DATA SHEET 1305-05009

Publish Date: 16.12.2019 | Rev no: 01

PowerMAX+ Cat.6A ezi-JACK Vertical Jack

DINTEK PowerMax+™ CAT.6A Unshielded ezi-JACK180 ™ offers superior alien crosstalk suppression, excellent insertion loss, and provides enhanced electromagnetic interference (EMI) protection by utilizing robust high impact plastic construction.


The connector is dual color coded for either 568A or 568B wiring schedules. Being specifically designed for high-speed data transmission, the DINTEK PowerMax+ CAT.6A Unshielded ezi-JACK180TM is also backwards compatible with Cat.6 and Cat.5e systems.

Combined with other DINTEK PowerMAX+™ products, they are the perfect solution to your voice and data communications needs.

Features

- Meet ANSI/TIA-568-C.2 Cat.6A 15M Short Link requirements.
- IDC connector with large space of each pair to improve crosstalk.
- Comply with FCC part 68 and IEC 60603-7
- Wiring: T568A/B





Applications

- Voice; T1; ISDN
- 10GBASE-T
- 16Mbps Token Ring (IEEE802.5)
- 100VG-AnyLAN (IEEE802.12)
- 100BASE-T Ethernet (IEEE802.3)
- 155/622Mbps 1.2/2.4 Gbps ATM
- 1000Mbps Gigabit Ethernet
- 550MHz Broadband Video

Standards Conformance

- UL Verified
- ISO/IEC11801 2nd edition
- ANSI/TIA Standard 568-2.D
- CENELEC EN 50173

Ordering Information					
Product Number	Product Name	Orientation	Color	Std Pkg Qty	
1305-05009	PowerMAX+ Cat.6A ezi-JACK Vertical RJ45 Jack	Vertical	White	1pcs/PE Bag	
1305-05018	PowerMAX+ Cat.6A ezi-JACK Vertical RJ45 Jack	Vertical	Black	1pcs/PE Bag	



Technical Specifications


Construction			
Body			
Connector Housing	High-impact, Flame-Retardant Plastic		
Standard	UL94V-0 rated		
Front Connection			
Contact Type	Spring Wire		
Material	Phosphor Bronze Alloy Plated with 50 micro-inch of Gold over 70~100 micro-inch of Nickel		
Rear Terminals			
Terminal Type	IDC		
Material	Phosphor Bronze Alloy with 100 micro-inch 100% Sn Alloy		
Physical Ranges			
Temperature Range			
Storage	-40 to +70°C		
Operational	-10 to +60°C		
Relative humidity			
Operational	Max. non-condensing 93%		
Retention	30lbs min between the jack and plug		
Insertion/Extraction life	750 cycles minimum		
Number of IDC terminations	200 minimum		
Total Mating Force	800 grams for 8 wire leads MIN		
Electrical			
Insulation Resistance	500 MΩ min.@ 100V d.c		
Dielectric Withstanding Voltage	1000V, RMS, 60HZ, 1 MIN.		
Spring Wire Contact Resistance	20 mΩ Max.		
Voltage/Current Rating	1.5 Amps at 20°C		
IDC Contact Resistance	2.5 mΩ Max		

Termination Demonstration

Vertical ezi-JACK



Strip 40mm of sheath from cable using stripper



Using working base, place wires as per color spec




Make sure that twists are right up to termination points



Insert jack into ezi-TOOL with Yellow cutting blade



Squeeze handles together terminating and trimming wires



Check terminations, then place dust cap onto jack

DINTEK Electronic Limited

中文: 台北市中山區中山北路二段96號 嘉新第二大樓五樓N511 英文

N511, 5F, 2nd Bldg, No. 96, Sec. 2, Zhongshan N. Rd., Zhongshan Dist., Taipei City 10449, Taiwan (R.O.C.)

 1305-05009

Publish Date: 16.12.2019 | Rev no: 01