

Datasheet 2106-0201X

Publish Date: 24.05.2021 | Rev no: 34

ezi-Fiber LC Quick Assembly Connectors

DINTEK's ezi-FIBER $^{\text{TM}}$ Mechanical LC Connectors provide an inexpensive and efficient toolless alternative to terminating fibers without the need for a fusion splicer.

DINTEK's ezi-FIBER $^{\text{TM}}$ LC Connectors use V-groove technology to align the fibers together and maintain physical contact between the fibers. No assembly tool is required to ensure the fibers are mated correctly. The resulting connection using the connector results is an average insertion loss of about 0.1dB.

Features

- Minimal tools required
- Low insertion loss of between 0.1-0.2dB
- Environmentally stable
- Easy termination / fast splicing time
- Connectors are re-usable
- Suitable for 250 μm and/or 900 μm buffered fibers
- Uses V-Groove alignment technology
- Can be joined to make duplex, triplex etc

Standards Conformance

- ISO/IEC 11801
- Cenelec EN 50173-1 / TIA-568 C.0
- Data Center Cenelec EN 50173-5
- ISO/IEC 24764/ TIA-942
- Ethernet IEEE 802.3; 10/40/100GbE

Applications

- FTTx
- Pigtail connection in premise environments
- Fiber-to-the-Subscriber (FTTx) applications
- Telecommunications
- CATV
- Local area network



ezi-FIBER LC Connectors



The ezi-FIBER LC connector range comes in various options including OM1, OM2, OM3, OM4 and OS2. Fiber accommodations are $250 \, \text{um} / 2.0 \, \text{mm}$.

Ordering Information					
Product Number	Product Name	Connector Type	Color	Mode	
2106-02014	ezi-FIBER LC/UPC SM Quick Assembly Connector	LC/UPC	Blue	Singlemode	
2106-02015	ezi-FIBER LC/APC SM Quick Assembly Connector	LC/APC	Green	Singlemode	
2106-02016	ezi-FIBER LC MM Quick Assembly Connector (50/125)	LC	Beige	Multimode	
2106-02017	ezi-FIBER LC MM Quick Assembly Connector (62.5/125)	LC	Beige	Multimode	
2106-02018	ezi-FIBER LC MM Quick Assembly Connector (OM3)	LC	Aqua	Multimode	
2106-02019	ezi-FIBER LC MM Quick Assembly Connector (OM4)	LC	Aqua	Multimode	


Page 1/2 www.dintek.com.tw



Technical Specifications

General Specifications	
Cable Size	250um / 900um / 2.0mm / 3.0 mm
Assembly Time	30 seconds (after preparing fiber ends)
Materials	Engineering Plastics & Index Matching Gel
Mechanical Data	
Pull Strength (kg), Typical	0.5kgf (900um); 6kgf (3.0mm)
Operating Temperature (deg)	-40 ~ +80°C
Connector Length	41mm
Performance Data	
Insertion Loss (dB), Typical	0.1dB Insertion Loss (dB)
Insertion Loss (dB), Maximum	Max 0.2dB
Return Loss (dB), Typical	-50 ~ -55dB

Termination Process



Remove dust cap and clean ferrule. Connect QLC with fiber VFL to verify connections



Slide on correct boot, and screw cover. Prepare fiber as below. Strip and clean it. Cleave fiber precisely



Take off release key & turn on the checker



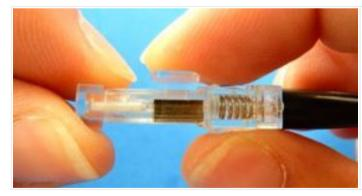
Insert fiber to LC connector until it touches the fiber inside




Form a small curve. Then, press metal button to connect fibers. You will see no leakage of red light for a low loss



Lock boot and wear dust cap. Now the connection is complete



How to re-use connector: Insert the connector insert release key; press down to release the metal button



How to connect a 3.0mm cable : Insert fiber as shown above; cut strength member after locking boot



To make as duplex, triplex & quadruplex : clamp connectors side by side to create multi configurations

DINTEK Electronic Limited

台北市中山區中山北路二段96號 嘉新第二大樓五樓N511 N511, 5F, 2nd Bldg, No. 96, Sec. 2, Zhongshan N. Rd.Zhongshan Dist., Taipei City 10449, Taiwan P: +886-2-22997898 **E-mail:** sales@dintek.com.tw **W:** www.dintek.com.tw